

Q-bank: a new online portal for information on identification and biology of INS

Johan van Valkenburg & Edu Boer NVWA, National Reference Centre

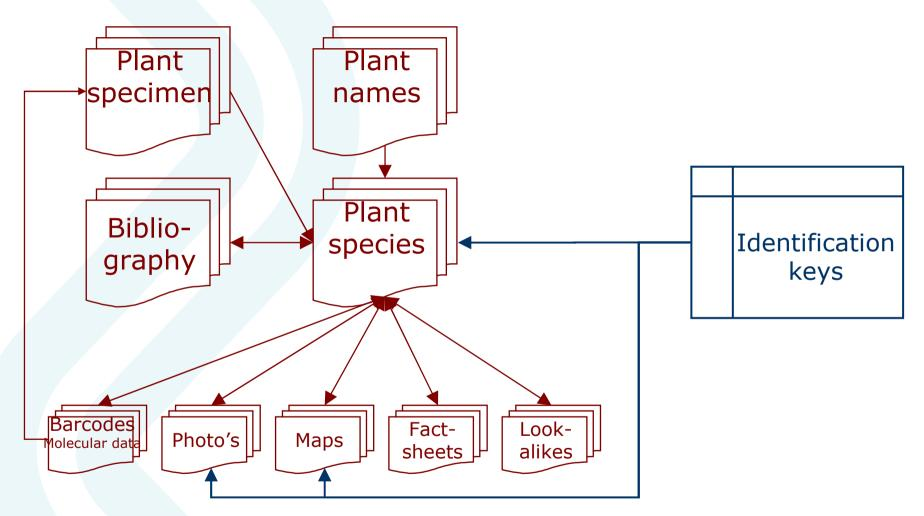


Reducing the Impact of Non-native Species in Europe www.rinse-europe.eu

"Investing in your future"

Crossborder cooperation programme 2007-2013 Part-financed by the European Union (European Regional Development Fund)







Bewerken Beeld Geschiedenis Bladwijzers Extra verkeer - Google Analytics Q-bank Invasive			
www.q-bank.eu/Plants/		☆ マ C C C	₽ ♦
	INVASIVE PLANTS UNVASIVE PLANTS UNVASI	UARANTINE PLANT PESTS AND DISEASES	
	Home Organisms included Methodology Control General search ID Q-bank Invasive Plants database Bibliography Factsheets (in English) The Invasive Plants database factsheets (in French) and mosses), with special attention to aquatic (in because these plants cause acute and imminent problem comprising the Netherlands. Risk Analysis the Netherlands. Risk Analysis the Netherlands		
		Contact:	
	The Invasive Plants database facilitates identification of species that		
	 Pose a (potential) threat to the biodiversity of the ecozone comprising northern Germany, the Netherlands, Belgium, northwestern France and south-eastern England or Are regulated by third countries and are likely to be present as contaminant in commercial exports originating from the Netherlands. 	Dr. Johan van Valkenburg <u>i.L.c.h.van.valkenburg@minink.nl</u> Curator invasive Plants database Phytosanitary expertise National Reference Centre, Netherlands Food and Consumer Product Safety Authority (NVWA)	
	Data sheets and Pest Risk Analyses as well as relevant EPPO-standards on management for Invasive Plants can be downloaded from <u>www.eppo.org</u> .	and Consumer Product Safety Authority (NVWA) the Netherlands	

Aims/objectives for RINSE



- Translate existing fact sheets in English and
 French
- Translate existing identification tools in French
- Produce full species records for 5 additional species

including fact sheets and integration in identification tools in 3 languages

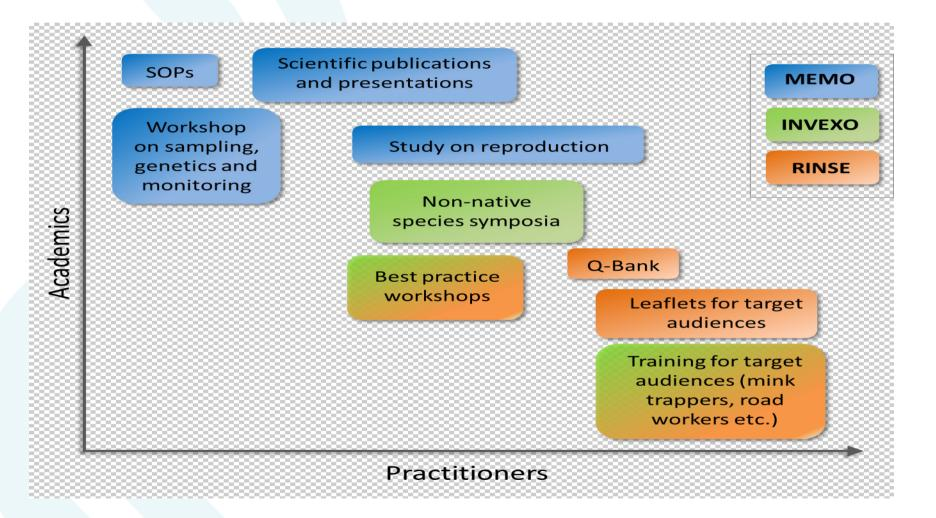
Method/approach adopted



- Translations done with assistance of CPIE (FR) and NCC (UK)
- Distribution maps with the assistance of international contacts in Belgium (National Botanic Garden Meise, INBO), France (CPNB Bailleul) and England (BSBI).
- Incorporation in interactive keys with the assistance of Naturalis Biodiversity Center (NL)
- Selection of species in consultation with regional experts and all project partners

Knowledge transfer





Make people use it!



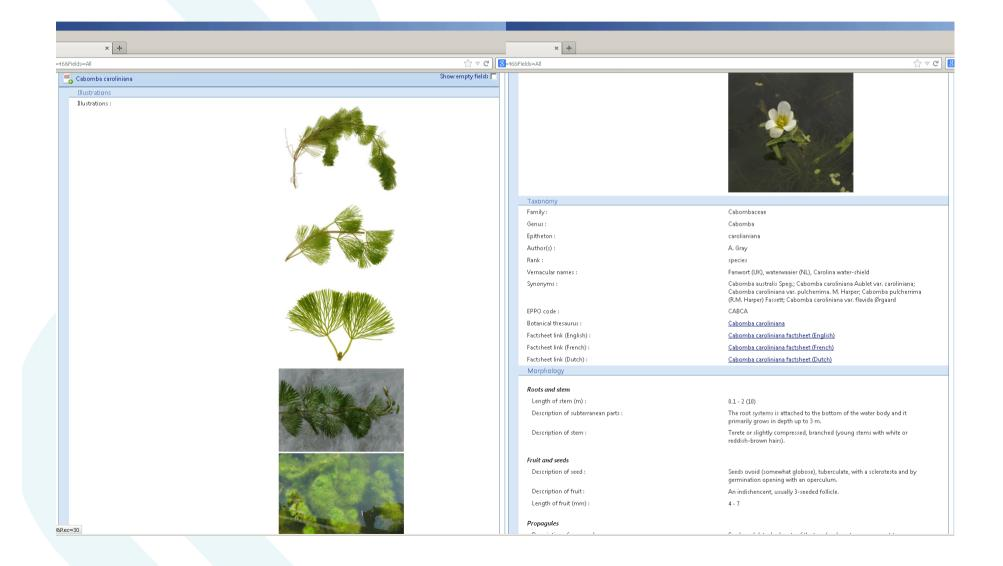
Make it 'user friendly'

- Go out and meet people in the field
- · What do they need
- How do they 'solve' identification problems

Always based on accurate information on species identity

A full species record





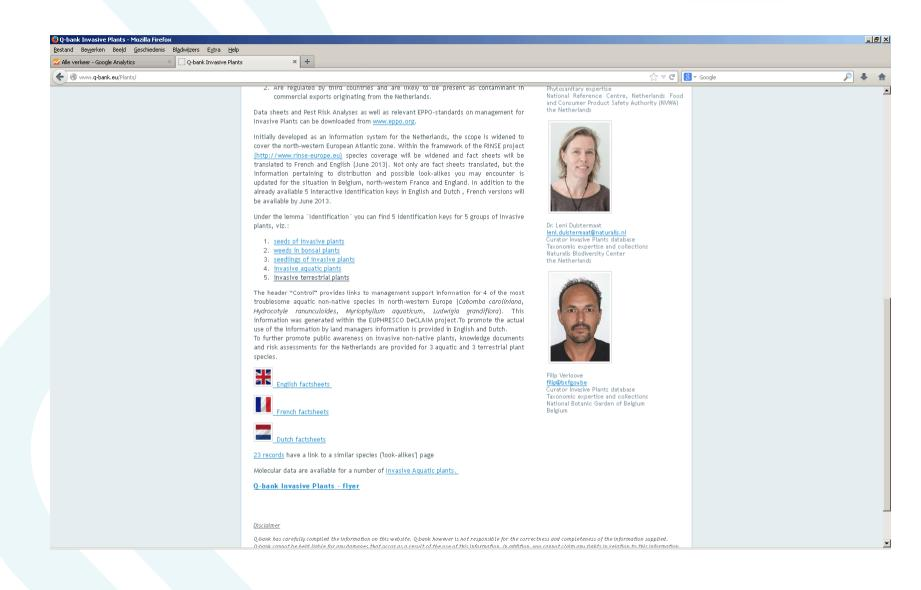
A fact sheet






Opening page with hyperlinks **SE**



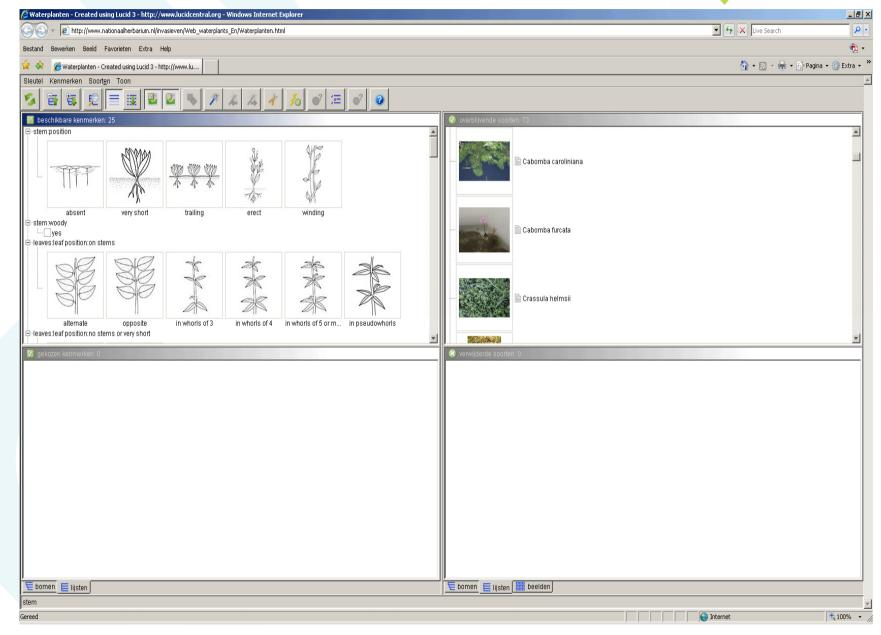


An identification key

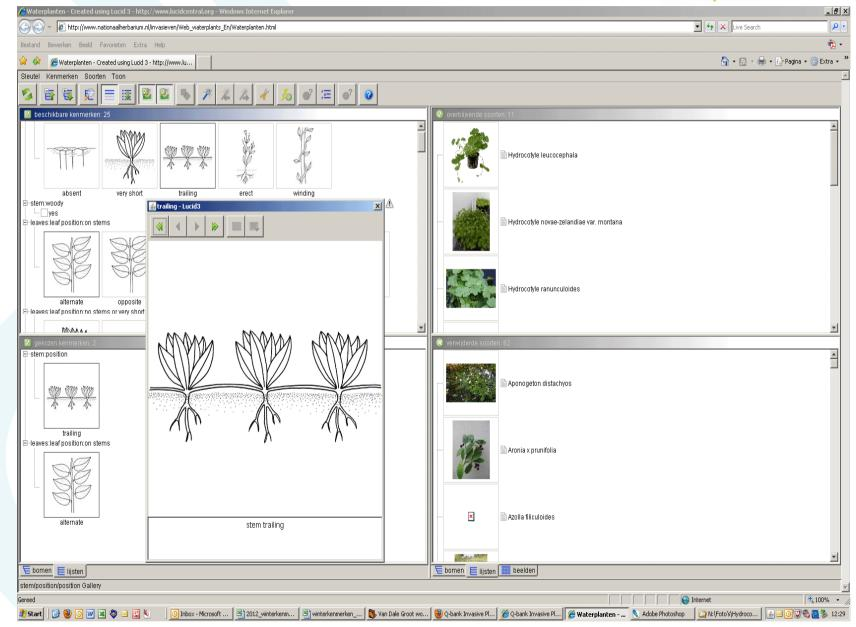




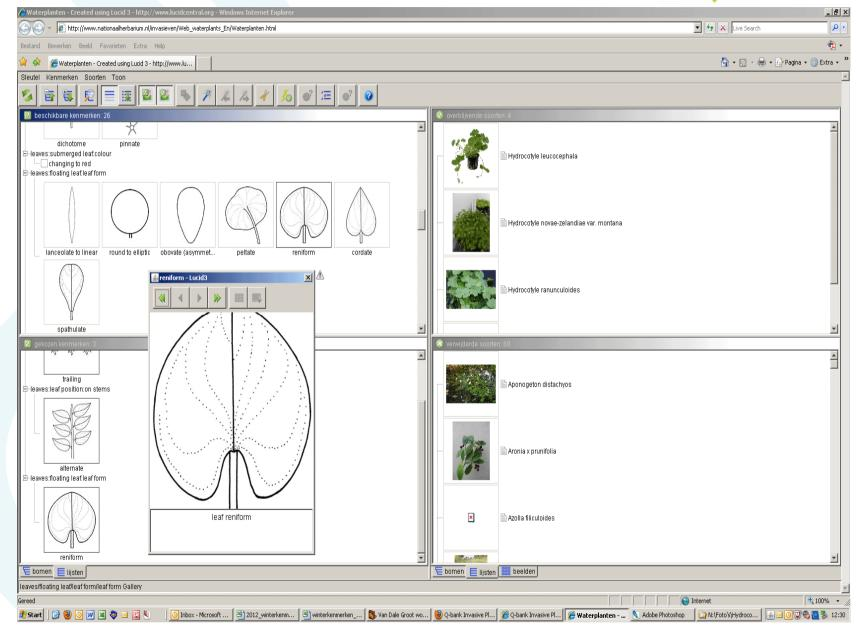




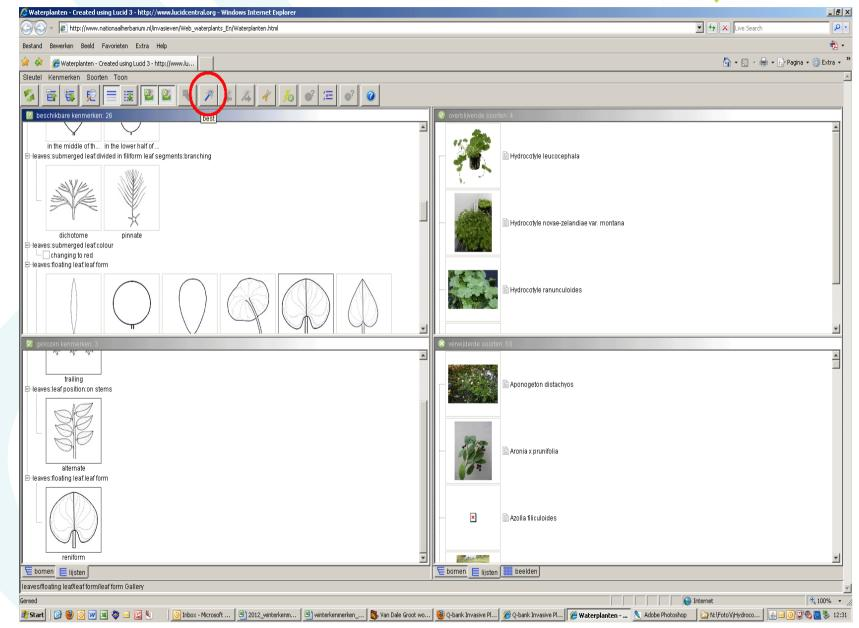




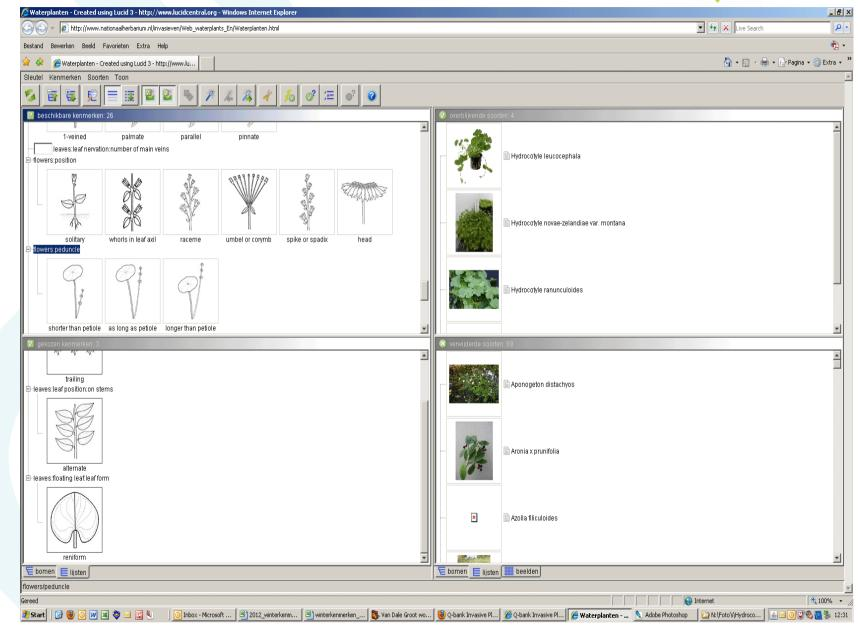




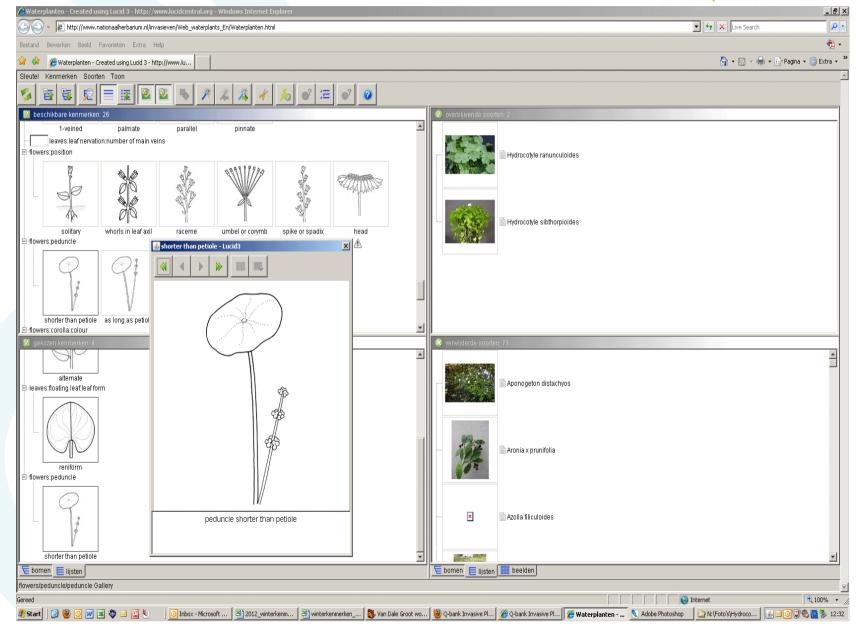




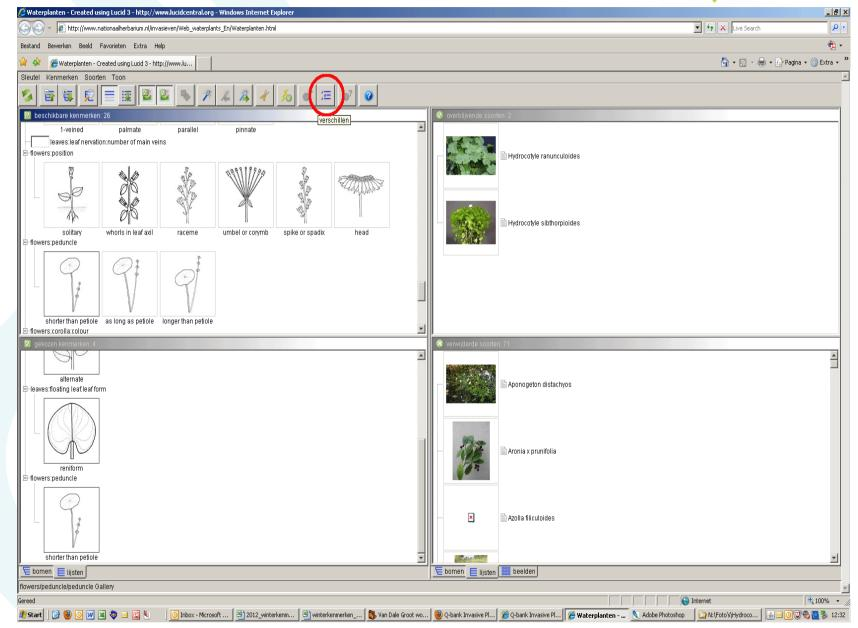




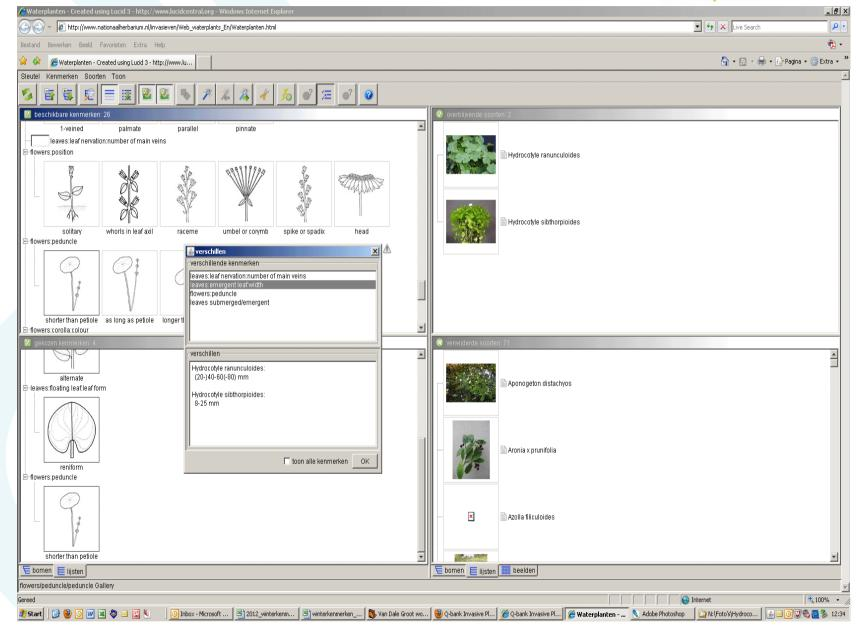




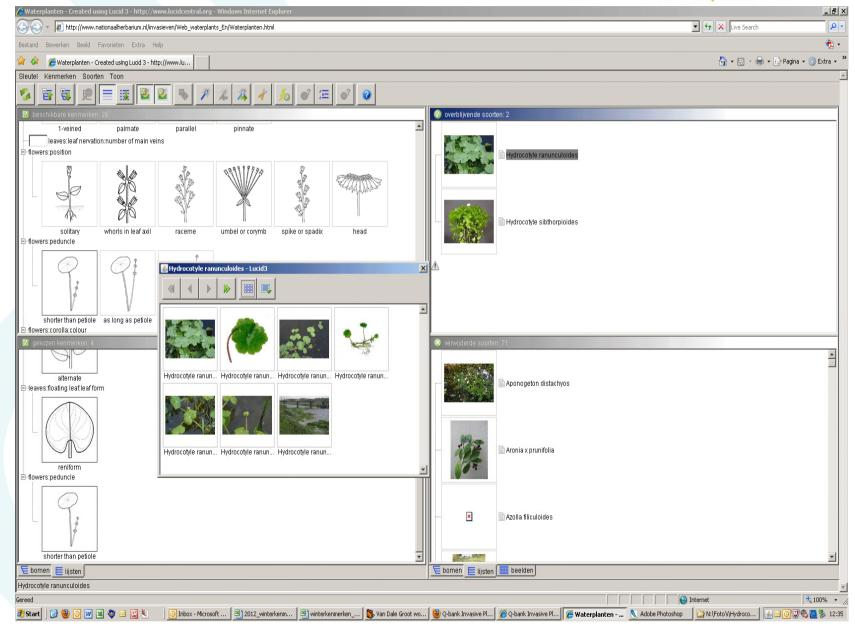




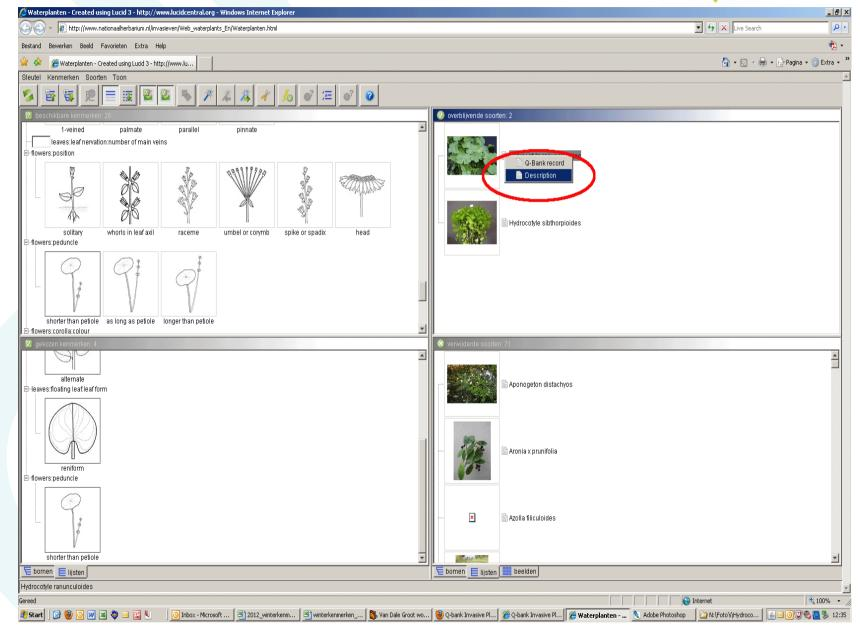




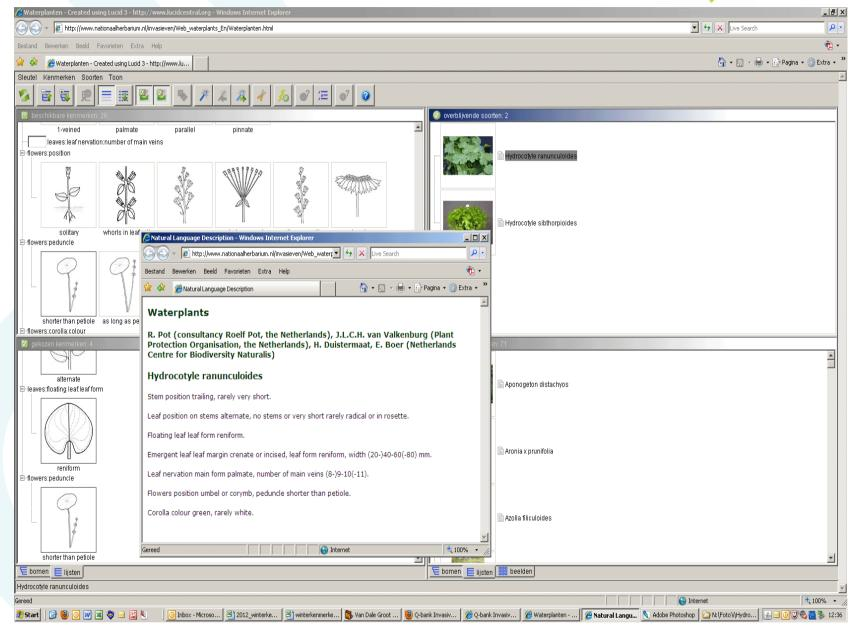




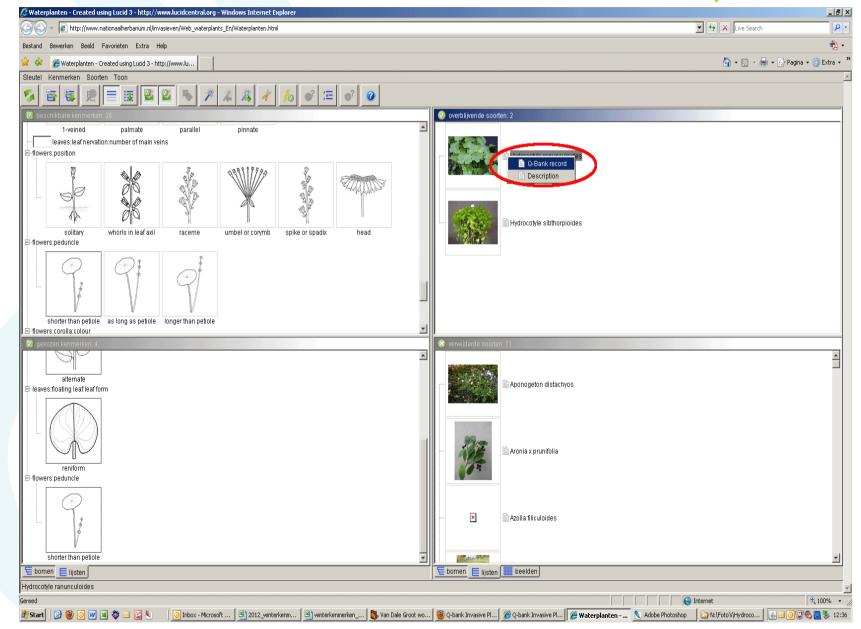




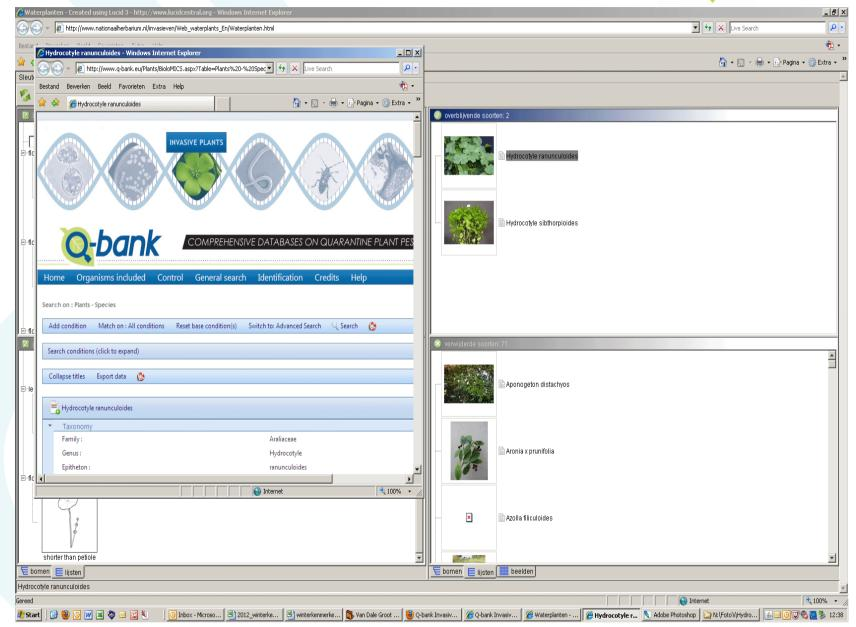








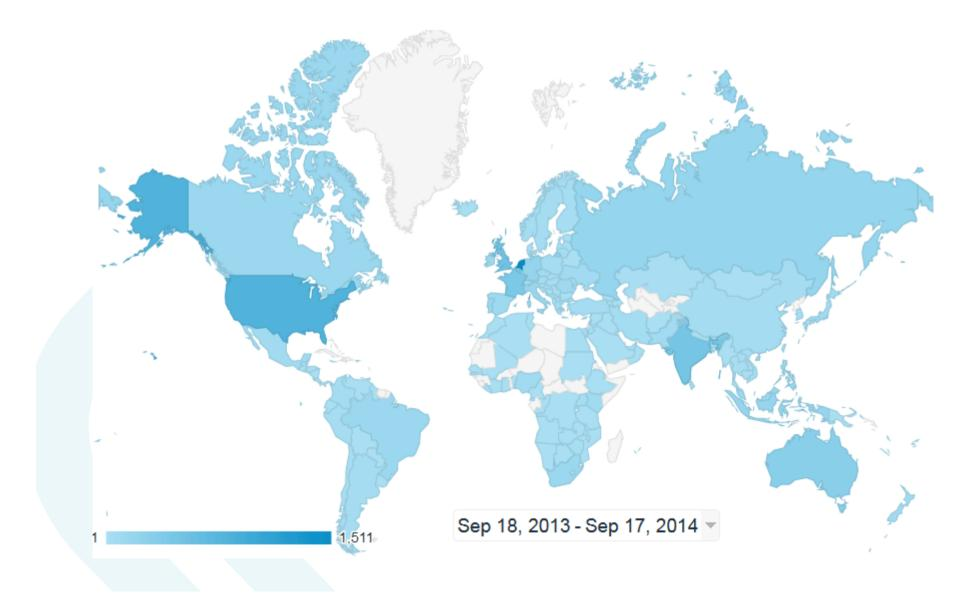














Intelligence Events Real-Time Intelligence Events Real-Time Intelligence Events Real-Time Intelligence Events New Users © Behavior New Users © Behavior New Users © Behavior Person © Visition	Location - Google Analytics ×	Q-bank Invasive Plants X Q-Bank ma	ain × +						
Coogle Analytics Home Reporting Customization Admin Image: Private in the New Dashboard Image: Private in the New Dashboard Image: Private in the New Dashboard Image: Private in the New Dashboard Image: Intelligence Events Image: Private in the New Dashboard Image: Real-Time Real-Time	🖿 🗊 🖉 🔒 https://www.google.c	om/analytics/web/?authuser=0#report/visitors-geo	/a19705652w44139469p44207390)/%3F_u.date00%3D20130918	%26_u.date01%3D20140917/			⊽ C 8 - bezoekei	
Find reports & more Index Dashboards Private + New Dashboard * New Dashboard 1 1 1 1	Veest bezocht 🎹 Aan de slag 脑 La	aatste nieuws							
 Dashboards Private New Dashboard Shortcuts Intelligence Events Real-Time 	Google Analytics	Home Reporting Customization	Admin						
 Private Private New Dashboard Shortcuts Primary Dimension: Country / Territory City Continent Sub Continent Region Primary Dimension: Country / Territory City Continent Sub Continent Region Secondary dimension • Manual Country / Territory • Real-Time 	۲. Find reports & more	4		•	- Suit				
+ New Dashboard ************************************	Dashboards	<u>^</u>	-		J.S.		3-1-		
Shortcuts Intelligence Events Real-Time Intelligence Tevents Acquisition Acquisition Behavior									
Shortcuts Primary Dimension: Country / Territory City Continent Sub Continent Region Intelligence Events Secondary dimension Country / Territory Acquisition Behavior	+ New Dashboard		1	1	1.511			•	
Intelligence Events Secondary dimension • Real-Time Acquisition Behavior	Shortcuts	E						· · · · · · · · · · · · · · · · · · ·	
Real-Time Country / Territory ?		Primary Dimension: Country / Territory City	Continent Sub Continent Region						
Country / Territory	Intelligence Events	Secondary dimension 💌							
country removy	C Real-Time		Acquisition	Behavior					
		Country / Territory	Sessions 🕐 🔸	% New Sessions 🕐	New Users ?	Bounce Rate ?	Pages / Session ?	Avg. Session Duration 🕐	
Audience 8,542 73.30% 6,261 65.09% 2.81 00:02:3	Audience		8 542	73 30%	6 261	65 09%	2 81	00:02:32	
	Overview							Site Avg: 00:02:32 (0.00%)	
Lemographics 1. Netherlands 1,511 (17.69%) 34.55% 522 (8.34%) 34.02% 5.78 00:06	- Demographics	1. 🚍 Netherlands	1,511 (17.69%)	34.55%	522 (8.34%)	34.02%	5.78	00:06:24	
Overview 2. Image: United States 812 (9.51%) 89.16% 724 (11.56%) 75.99% 1.86 00:01	Overview	2. 🗮 United States	812 (9.51%)	89.16%	724 (11.56%)	75.99%	1.86	00:01:20	
Age 3. 🔛 United Kingdom 527 (6.17%) 75.14% 396 (6.32%) 69.26% 2.43 00:01:	Age	3. 副플 United Kingdom	527 (6.17%)	75.14%	396 (6.32%)	69.26%	2.43	00:01:39	
Gender 4. India 477 (5.58%) 88.05% 420 (6.71%) 83.02% 1.38 00:01:	Gender	4. 🔜 India	477 (5.58%)	88.05%	420 (6.71%)	83.02%	1.38	00:01:17	
✓ Interests 5. II France 426 (4.99%) 67.37% 287 (4.58%) 46.24% 4.84 00:04:		5. II France	426 (4.99%)	67.37%	287 (4.58%)	46.24%	4.84	00:04:18	
Overview 6. Belgium 377 (4.41%) 62.07% 234 (3.74%) 53.05% 3.76 00:02:	Overview	6. 📕 Belgium	377 (4.41%)	62.07%	234 (3.74%)	53.05%	3.76	00:02:15	
Affinity Categories 7. Image: Australia 297 (3.48%) 85.19% 253 (4.04%) 77.44% 2.29 00:01:		7. 🧱 Australia	297 (3.48%)	85.19%	253 (4.04%)	77.44%	2.29	00:01:30	
In-Market Segments 8. Germany 198 (2.32%) 79.80% 158 (2.52%) 56.57% 3.57 00:02:	Ŭ	8. 📼 Germany	198 (2.32%)	79.80%	158 (2.52%)	56.57%	3.57	00:02:31	
Other Categories Purption 102 (2.20%) 20.00% 77 (4.20%) 69.20% 2.55 00:01:								00:01:46	
								00:01:02	



Thank you very much for your attention

